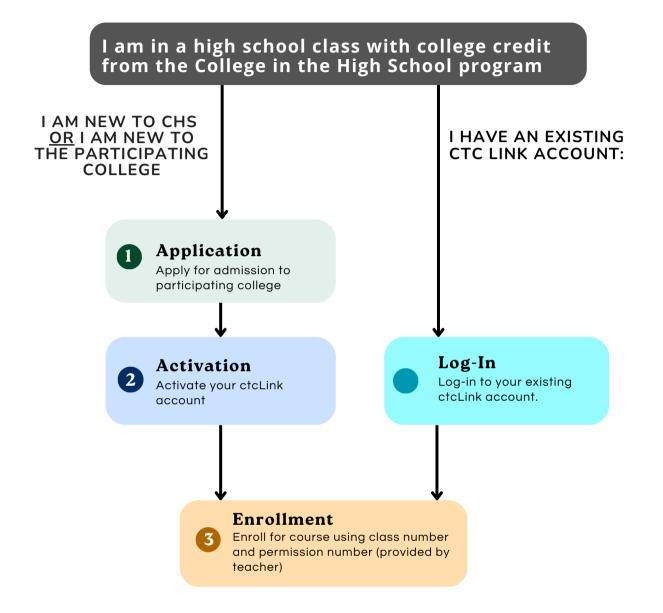
# College in the High School (CHS) Student Process







### 2024-2025 Course Enrollment Dates

#### First Semester or Yearlong Courses:

Enrollment window:

November 2, 2024-January 10, 2025

Last Day to Drop class without a W grade on college transcript: **January 17, 2025** 

Last Day to Withdraw with a W grade on college transcript: March 2, 2025

#### **Second Semester Courses:**

Enrollment window:

February 19, 2025 - April 14, 2025

Last Day to Drop class without a W grade on college transcript: **April 21**, **2025** 

Last Day to Withdraw with a W grade on college transcript: June 2, 2025

## Application



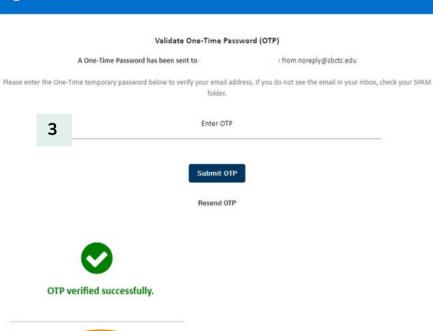
Complete the following steps if this is the first CHS course you will take at this partner college or if you do not have a ctcLink account.

- **1.** Visit <a href="https://apply.ctc.edu/register">https://apply.ctc.edu/register</a>
- **2.** Create an account. Follow the steps to create a username, password, etc.





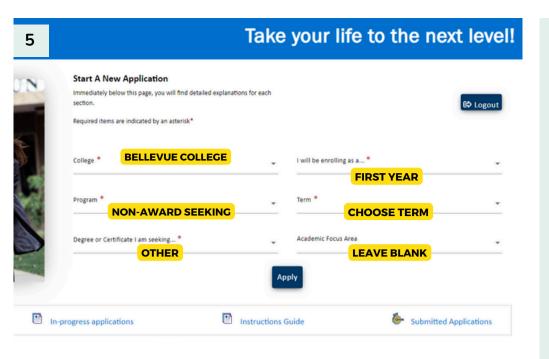
- **3**. Validate One-Time Password (OTP)
  - Check the email you provided for OTP
  - Submit OTP



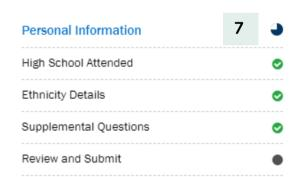
Your registration successfully completed.

Log in Here

**4**. Log-in with your newly created username and password to the college application site.







**5**. Complete "Start A New Application" page

Choose the following options:

- College
  - Bellevue College
- I will be enrolling as a
  - First Year
- Program
  - Non-Award Seeking
- Term
  - Choose Term (Yearlong and First Semester Classes are Winter)
- Degree or Certificate I am seeking
  - Other

Click "Apply"

**6**. After clicking "Apply", you should see your school listed like the image on the left (depending on which school you applied to)

### **7.** Complete the following sections:

- Basic Information
- Phone Information
- Email Information
- Address Information
- High School Attended
  - Search for your High School
    - Attended From/To Date
    - What will your HS completion status be when you begin college?
- Ethnicity Details
- Supplemental Questions

#### 8. Review & Submit

 Check "Yes, I accept" box and "Submit Now"

#### Woo-Hoo! You have submitted your application and are on your way to earning college credits!

- The application takes about 4-8 business days to process.
- You will receive an email once your application has been approved.
- You may log back in to the Online Admissions Application Portal to check the status of your application.